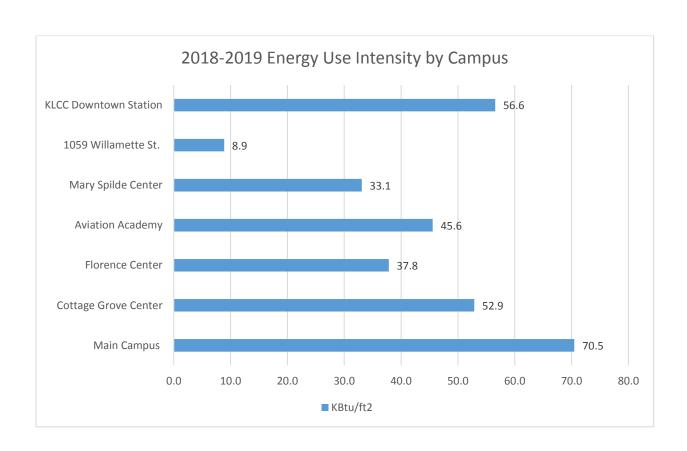
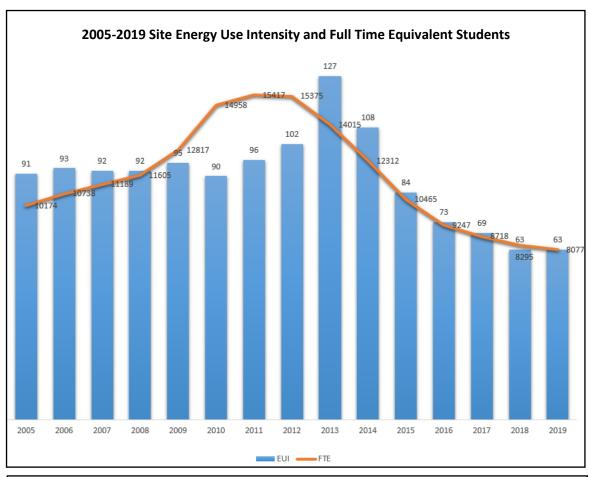
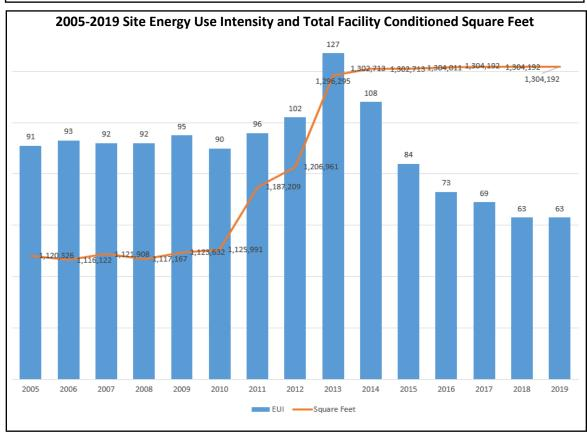
Summary

Description	Value
Total energy (electricity & natural gas) purchased in 2018/2019	82,270 MMBtu
Total LCC Building Square footage for 2018/2019	1,304,192 ft ²
Annual Site Energy Use Intensity (EUI) for 2018/2019 (energy use in kBtu per building square foot per year)	63.1 kBtu/ft ²
Total Energy Cost for fiscal year 2019	\$1,068,180
Total Energy Cost per building square foot for 2018/2019	\$0.82 / ft ²
Total energy decrease for 2018/2019 over the baseline year of 2004/2005	19%
Total energy increase for 2018/2019 compared to 2017/2018	1%







Site Energy Use Intensity

Description	Value
Total Electricity purchased for year 2018/2019 (kWh)	11,745,308 kWh
Total Electricity purchased for year 2018/2019 (MMBtu)	40,077 MMBtu
Total Natural Gas purchased for year 2018/2019 (Therms)	420,655 Therms
Total Natural Gas purchased for year 2018/2019 (MMBtu)	42,066 MMBtu
Total energy purchased for year 2018/2019(MMBtu)	82,270 MMBtu
Total energy purchased for year 2018/2019 (kBtu)	82,269,536 kBtu
Total energy purchased for year 2018/2019 (kWh)	24,110,821 kWh
Total Student FTE for year 2018/2019	8,077 FTE
Total Staff for year 2018/2019	878 Headcount
Total Student Headcount for year 2018/2019	24,259 Headcount
Total Student FTE + Staff for year 2018/2019	8,955
Total LCC Building Square footage for year 2018/ 2019	1,304,192 ft ²
Annual Site Energy Use Intensity (site energy use per building square foot per year) for year 2018/2019 in kBtu	63 kBtu / ft ²
Annual Site Energy Use Intensity (site energy use per building square foot per year) 2018/2019 in kWh	18 kWh / ft ²
Total Site Energy per student FTE	9,187 kBtu / FTE

Cost Data

Description	Value
Total Energy Cost for year 2018/2019	\$1,068,180
Total Electricity cost for year 2018/2019	\$846,182
Total Natural Gas cost for year 2018/2019	\$221,998
Total Energy Cost per building square foot for year 2018/2019	\$0.82 / ft2
Total Energy cost per student FTE for year 2018/2019	\$132 / FTE

