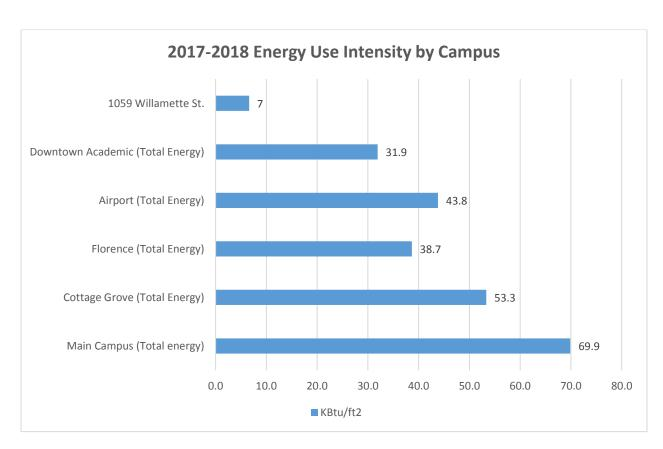
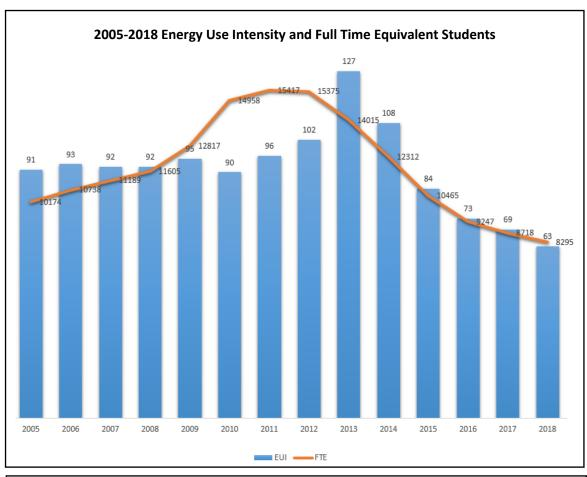
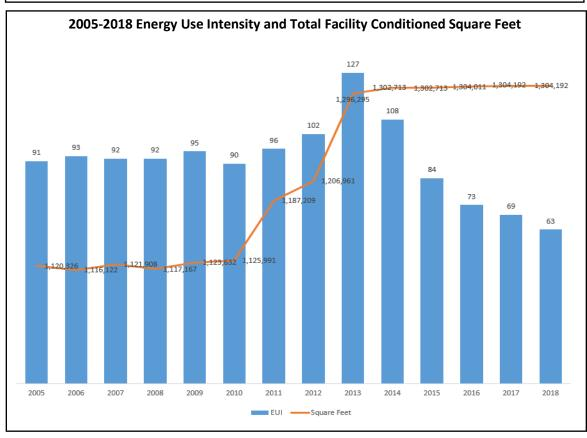
Summary

Description	Value
Total energy (electricity & natural gas) purchased in 2017/2018	81,519 MMBtu
Total LCC Building Square footage for 2017/2018	1,304,192 ft ²
Annual Site Energy Use Intensity (EUI) for 2017/2018 (energy use in kBtu per building square foot per year)	63 kBtu/ft ²
Total Energy Cost for fiscal year 2018	\$1,055,229
Total Energy Cost per building square foot for 2017/2018	\$0.81 / ft ²
Total energy decrease for 2017/2018 over the baseline year of 2004/2005	20%
Total energy decrease for 2017/2018 compared to 2016/2017	9%







Energy Use Intensity

Description	Value
Total Electricity purchased for year 2017/2018 (kWh)	11,657,218 kWh
Total Electricity purchased for year 2017/2018 (MMBtu)	39,776 MMBtu
Total Natural Gas purchased for year 2017/2018 (Therms)	418,150 Therms
Total Natural Gas purchased for year 2017/2018 (MMBtu)	41,815 MMBtu
Total energy purchased for year 2017/2018(MMBtu)	81,519 MMBtu
Total energy purchased for year 2017/2018 (kBtu)	81,519,212 kBtu
Total energy purchased for year 2017/2018 (kWh)	23,891,947 kWh
Total Student FTE for year 2017/2018	8,295 FTE
Total Staff for year 2017/2018	878 Headcount
Total Student Headcount for year 2017/2018	25,818 Headcount
Total Student FTE + Staff for year 2017/2018	9,173
Total LCC Building Square footage for year 2017/ 2018	1,304,192 ft ²
Annual Site Energy Use Intensity (energy use per building square foot per year) for year 2017/2018.	63 kBtu / ft ²
Annual Site Energy Use Intensity (energy use per building square foot per year) 2018 in kWh	18 kWh / ft ²
Total Energy per student FTE	9,828 kBtu / FTE

Cost Data

Description	Value
Total Energy Cost for year 2017/2018	\$1,055,229
Total Electricity cost for year 2017/2018	\$847,019
Total Natural Gas cost for year 2017/2018	\$208,210
Total Energy Cost per building square foot for year 2017/2018	\$0.81 / ft2
Total Energy cost per student FTE for year 2017/2018	\$127 / FTE

